



AHAM World Series – Next Generation Technology Fund

A feeder fund that seeks to achieve capital appreciation over medium to long term period by investing in equity securities of companies with next generation technology themes.

Fund Category Feeder (Wholesale)

Fund Type Growth

Target Fund Manager

BlackRock Luxembourg S.A

Target Fund

BGF Next Generation Technology Fund

Benchmark

MSCI ACWI Information Technology Index

Base Currency

020

Launch Date / IOP

January 05, 2021 / USD0.50_(USD) December 15, 2023 / MYR0.50_(MRR) January 05, 2021 / MYR0.50_(MRR-Hedged) January 05, 2021 / SGD0.50_(AUD-Hedged) January 05, 2021 / AUD0.50_(AUD-Hedged)

Financial Year End October 31

Subscription Cash

Initial Sales Charge

Max 5.50% of the NAV per Unit

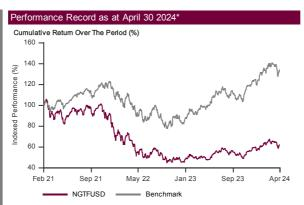
Annual Management Fee Max 1.80% per annum

Minimum Investment / Minimum Subsequent Investment

USD10,000 / USD5,000(USD)
MYR30,000 / MYR10,000(MMR)
MYR30,000 / MYR10,000(MMR-Hedged)
SGD10,000 / SGD5,000(SGD-Hedged)
AUD10,000 / AUD5,000(AUD-Hedged)

As at April 30, 2024* Fund Size / NAV Per Unit

USD7.0million / USD0.3101(usp) MYR0.1582million / MYR0.5362(MYR) MYR528.0million / MYR0.3001(MYR-Hedge SGD4.6million / SGD0.2970(sSD-Hedged) AUD4.4million / AUD0.2858(AUD-Hedged)



January, 2021 to April, 2024 NAV-NAV prices and assuming reinvestment of distributions into the Fund, gross investment based in USD. The value of Units may go down as well as up. Past performance is not indicative of future performance. Source: MorningStar

Performance Table as at April 30 2024*						
	Total Return (%)	1 Month	1 Year	3 Year	Since Inception	
	Fund (USD)	-4.5	30.9	-33.3	-38.0	
	Benchmark (USD)	-5.5	32.6	27.9	31.3	
	Fund (MYR)	-3.5	-	-	7.2	
	Fund (MYR-Hedged)	-4.7	27.0	-35.4	-40.0	
	Fund (SGD-Hedged)	-4.6	27.7	-36.2	-40.6	
	Fund (AUD-Hedged)	-4.7	27.4	-38.8	-42.8	

				Since
Annualised Return (%)	1 Year	3 Year	5 Year	Inception
Fund (USD)	30.9	-12.6	-	-13.7
Benchmark (USD)	32.6	8.6	-	8.8
Fund (MYR)	-	-	-	-
Fund (MYR-Hedged)	27.0	-13.6	-	-14.6
Fund (SGD-Hedged)	27.7	-13.9	-	-14.8
Fund (AUD-Hedged)	27.4	-15.1	-	-15.8

Calendar Year Return (%)	Year To Date	2023	2022	2021
Fund (USD)	4.3	31.0	-50.2	
Benchmark (USD)	5.7	49.8	-31.7	
Fund (MYR)	8.4	-	-	
Fund (MYR-Hedged)	3.4	27.6	-50.4	
Fund (SGD-Hedged)	3.6	28.3	-50.8	
Fund (AUD-Hedged)	3.5	27.7	-52.2	

Source: MorningStar


Target Fund Top Holdings as at March 31 2024#	
Equities	<u>%</u>
NVIDIA CORP	7.6
SYNOPSYS INC	3.5
SK HYNIX INC	2.7
ASM INTERNATIONAL NV	2.5
PURE STORAGE INC CLASS A	2.4
ALTIUM LTD	2.1
INFORMA PLC	1.9
MONGODB INC CLASS A	1.8
SUPER MICRO COMPUTER INC	1.8
WOLTERS KLUWER NV	1.7

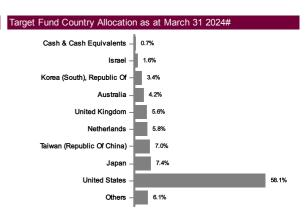
Asset Allocation as at April 30 2024*

BGF Next Generation Technology Fund 98.6%
Cash & Cash Equivalents 1.4%

Income Distribution History

Distribution Policy: The fund will distribute income subject to the availability of income. Incidentally: MYR, USD, MYR-Hedged, AUD-Hedged, SGD-Hedged





Where a distribution is declared, investors are advised that following the issue of additional Units/distribution, the NAV per Unit will be reduced from cum-distribution NAV to ex-distribution NAV.

A copy of the Information Memorandum and Product Highlights Sheet (PHS") can be obtained at AHAM Asset Managements ("AHAM Capital") sales offices or at www.aham.com.my. Investors are advised to read and understand the contents of Information Memorandum and the corresponding PHS before investing. There are fees and charges involved when investing in the Fund. Investors are advised to consider and compare the fees and charges as well of the risks carefully before investing. Investors should make their own assessment of the risks involved in investing and should seek professional advice, where necessary. The price of units and distribution payable, if any, may go down as well as up and past performance of the fund should not be taken as indicative of its future performance. The Session Malaysia has not reviewed this marketing/promotional material and takes no responsibility for the contents of this marketing/promotional material and expressly disclaims all liability, however arising from this marketing/promotional material.

^{*} The data provided above is that of the Fund and is a percentage of NAV as at April 30 2024. All figures are subject to frequent changes on a daily basis and the percentages might not add up to 100% due to rounding.
The data provided above is that of the Fund by BlackRock Luxembourg S.A. and is a percentage of NAV of the Target Fund as at March 31 2024 as the data is provided by Target Fund Manager after AHAM Capital publication cut-off date. Please note that asset exposure for the Target Fund is subject to frequent changes on daily basis and the percentages might not add up to 100% due to rounding.

To invest in a Class other than MYR Class and/or MYR-Hedged Class, investors are required to have a foreign currency account with any Financial Institution as all transactions relating to the particular foreign currency will ONLY be made via telegraphic transfer.