



AHAM Wholesale Equity Fund 2

99 Speed Mart Retail Holdings

KPJ Healthcare Berhad

AMMB Holdings Bhd

IHH Healthcare Bhd

Aeon Credit Service M Bhd

Hong Leong Financial Group Bhd

A fund seeks to achieve capital appreciation over medium to long-term period.

Fund Category

Equity (Wholesale)

Fund Type

Growth Benchmark

Absolute return of 9% per annum

Base Currency

MYR

Launch Date / IOP July 23, 2021 / MYR1.00(MYR)

Financial Year End

December 31

Subscription

Cash

Initial Sales Charge

Max 2.00% of the NAV per Unit

Annual Management Fee Max 0.35% per annum

Repurchase Charge

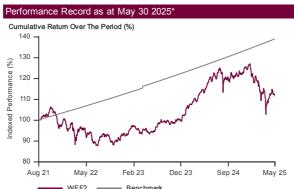
Performance Fee

N/A

20.00% of the increase in the NAV per unit over and above the hurdle value

Minimum Investment Minimum Subsequent Investment MYR100,000 / MYR50,000(MYR)

As at May 30, 2025* Fund Size / NAV Per Unit MYR656.9million / MYR1.0056(MYR)



July, 2021 to May, 2025 NAV-NAV prices and assuming reinvestment of distributions
into the Fund, gross investment based in MYR. The value of Units may go down as well
as up. Past performance is not indicative of future performance.
Course: Marsing Ctor

WEF2 Benchmark	Source: MorningStar			
July, 2021 to May, 2025 NAV-NAV prices and assuming reinvestment of distributions into the Fund, gross investment based in MYR. The value of Units may go down as we as up. Past performance is not indicative of future performance. Source: MomingStar				
Top Holdings as at May 30 2025*	Income Distribution	Income Distribution History		
Equities	<u>%</u>	Net Distribution	Yield	
	<u>%</u> 9.8	Net Distribution (Sen)	Yield (%)	
Public Bank Bhd				
Public Bank Bhd Tenaga Nasional Bhd	9.8	(Sen)	(%)	

5.0

4.6

3.8

3.4

3.0

Distribution Policy: The fund will distribute income subject to the availability of income Annually: MYR 54

Performance Table as at May 30 2025

Total Return (%)

Benchmark (MYR)

Benchmark (MYR)

Benchmark (MYR)

Annualised Return (%)

Calendar Year Return (%)

Fund (MYR)

Fund (MYR)

Fund (MYR)

Since

11.2

38.8

Since

28

9.0

2022

-7.0

9.0

1 Month 1 Year 3 Year Inception

1 Year 3 Year 5 Year Inception

18.1

29.5

2023

9.9

9.0

-6.0

9.0

5.7

9.0

2024

23.4

9.0

-0.4

0.7

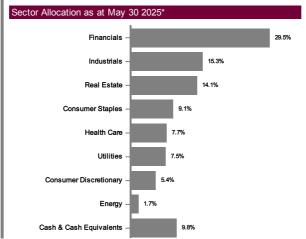
-6.0

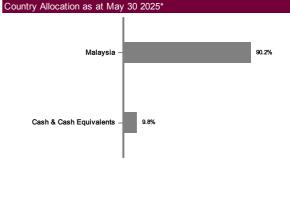
9.0

-12.0

3.6

Year To Date





The data provided above is that of the Fund and is a percentage of NAV as at May 30 2025. All figures are subject to frequent changes on a daily basis and the percentages might not add up to 100% due to rounding. To invest in a Class other than MYR Class and/or MYR-Hedged Class, investors are required to have a foreign currency account with any Financial Institution as all transactions relating to the particular foreign currency will ONLY be made via telegraphic transfer.

Where a distribution is declared, investors are advised that following the issue of additional Units/distribution, the NAV per Unit will be reduced from cum-distribution NAV to ex-distribution NAV. A copy of the Information Memorandum and Product Highlights Sheet ("PHS") can be obtained at AHAM Asset Management's ("AHAM Capital") sales offices or at www.aham.com.my. Investors are advised to read and understand the contents of Information Memorandum and the corresponding PHS before investing. There are fees and charges involved when investing in the Fund. Investors are advised to consider and compare the fees and charges as well of the risks carefully before investing. Investors should make their own assessment of the risks involved in investing and should seek professional advice, where necessary. The price of units and distribution payable, if any, may go down as well as up and past performance of the fund should not be taken as indicative of its future performance. The Securities Commission Malaysia has not reviewed this marketing/promotional material and takes no responsibility for the contents of this marketing/promotional material and expressly disclaims all liability, however arising from this marketing/promotional material.