





AHAM Aiiman PRS Shariah Moderate Fund

A Fund that seeks income and capital growth to facilitate the accumulation of Shariah-complaint retirement savings for its Members' retirement needs.

Name of Scheme

Private Retirement Scheme **Fund Category**

Mixed Assets

Benchmark

50% Maybank 12-Month General Investment Account (GIA) Rate + 30% MSCI AC World Islamic Index + 10% FTSE Bursa Malaysia EMAS Shariah Index + 10% MSCI AC Asia ex Japan Islamic Index

Launch Date / IOP July 01, 2015 / MYR0.50_(MYR)

Financial Year End July 31

Subscription Cash

Transfer Fee

Initial Sales Charge

Redemption Charge N/A

Pre-Retirement Withdrawal

8.0% tax penalty

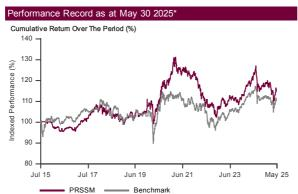
MYR25 for each withdrawal request Fees by PPA Annual Fee

MYR8.00 per annum

Annual Management Fee Max 1.50% per annum

Minimum Investment / Minimum Subsequent Investment MYR100 / MYR50(MYR)

As at May 30, 2025* Fund Size / NAV Per Unit MYR11.4million / MYR0.5185(MYR)



July, 2015 to May, 2025 NAV-NAV prices and assuming reinvestment of distributions
into the Fund, gross investment based in MYR. The value of Units may go down as well
as up. Past performance is not indicative of future performance.
Course: Marsing Ctar

Top Holdings as at May 30 2025*	
Ailman Global Equity Fund	23.3%
AHAM AIIMAN ESG Income Plus Fund	20.2%
AHAM Aiiman Growth Fund	15.8%
AHAM Aiiman Select Income Fund	15.1%
AHAM Aiiman Asia E-J Growth Fund	11.2%

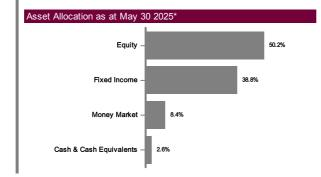
Performance Table as at May 30 2025*				
Total Return (%)	1 Month	1 Year	3 Year	Since Inception
Fund (MYR)	2.2	-4.1	4.3	15.1
Benchmark (MYR)	1.8	-2.6	5.0	10.4
Annualised Return (%)	1 Year	3 Year	5 Year	Since Inception
Fund (MYR)	-4.1	1.4	1.4	1.4
Benchmark (MYR)	-2.6	1.6	0.9	1.0

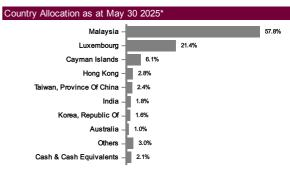
Calendar Year Return (%)	Year To Date	2024	2023	2022
Fund (MYR)	-2.8	4.6	5.8	-11.6
Benchmark (MYR)	-0.7	2.5	5.6	-5.5

Source: MorningStar

Income Distribution History				
	Net Distribution	Yield		
	(Sen)	(%)		
2019	1.00	2.0		
2020	1.00	1.9		
2021	1.00	1.7		
2022	1.00	2.0		
2023	0.14	0.3		
2024	1.18	2.2		
2025	0.23	0.5		

Distribution Policy: The fund will distribute income subject to the availability of income Semi-annually: MYR





The Private Pension Administrator (PPA) Annual Fee is not payable by the Member for the year the Member's account is first opened and the year(s) where no contribution has been made. A copy of the Disclosure Document and Product Highlights Sheet ("PHS") can be obtained at AHAM Asset Management's ("AHAM Capital") sales offices or at www.aham.com.my. Investors are advised to read and understand the contents of Disclosure Document and the corresponding PHS before investing. There are fees and charges involved when investing in the Fund. Investors are advised to consider and compare the fees and charges as well of the risks carefully before investing. Investors should make their own assessment of the risks involved in investing and should seek professional advice, where necessary. The price of units and distribution payable, if any, may go down as well as up and past performance of the fund should not be taken as indicative of its future performance. The Seving is has not reviewed this marketing/promotional material and takes no responsibility for the contents of this marketing/promotional material and expressly disclaims all liability, however arising from this marketing/promotional material.

The data provided above is that of the Fund and is a percentage of NAV as at May 30 2025. All figures are subject to frequent changes on a daily basis and the percentages might not add up to 100% due to rounding.

The Momingstar Rating is an assessment of a Fund's past performance-based on both return and risk-which shows how similar investments compare with their competitors. A high rating alone is insufficient basis for an investment decision Where a distribution is declared, investors are advised that following the issue of additional Units/distribution, the NAV per Unit will be reduced from cum-distribution NAV to ex-distribution NAV.