





Since

8.0



## AHAM Absolute Return Fund III

A thematically driven and unconstrained mixed asset fund that seeks to provide total returns through investments globally, across all sectors and asset classes.

**Fund Category** Mixed Asset (wholesale)

**Fund Type** 

Benchmark

Growth

8% per annum Base Currency

Launch Date / IOP

November 18, 2014 / MYR0.50(MYR)

Financial Year End June 30

Subscription Cash

Initial Sales Charge Max 2.00% of the NAV per Unit

Annual Management Fee Max 1.50% per annum

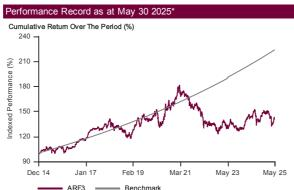
Repurchase Charge 1.00% of the NAV per Unit

Performance Fee

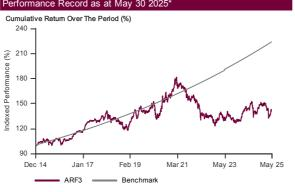
20.00% of the increase in the NAV per unit over and above the hurdle value

Minimum Investment / Minimum Subsequent Investment MYR100,000 / MYR50,000(MYR)

As at May 30, 2025 Fund Size / NAV Per Unit MYR51.9million / MYR0.7086(MYR)



November, 2014 to May, 2025 NAV-NAV prices and assuming reinvestment of distributions into the Fund, gross investment based in MYR. The value of Units may go down as well as up. Past performance is not indicative of future performance. Source: MomingStar



Total Return (%)	1 Month	1 Year	3 Year	Inception
Fund (MYR)	4.2	-0.6	3.5	41.7
Benchmark (MYR)	0.6	8.0	26.0	124.1
				Since
Annualised Return (%)	1 Year	3 Year	5 Year	Inception
Fund (MYR)	-0.6	1.2	0.6	3.4
Benchmark (MYR)	8.0	8.0	8.0	8.0
Calendar Year Return (%)	Year To Date	2024	2023	2022
Fund (MYR)	-3.3	13.0	-0.5	-15.5

8.0

8.0

Performance Table as at May 30 2025\*

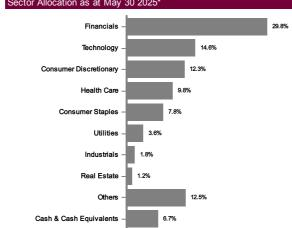
Benchmark (MYR) Source: MorningStar

Total Return (%)

Top Holdings as at May 30 2025*	
Equities	<u>%</u>
AHAM TWD Flexi Fund	9.0
Alerian MLP ETF	6.1
Taiwan Semiconductor Manufactu	4.9
Malayan Banking Bhd	4.3
Haleon PLC	4.3
Meta Platforms Inc	3.8
Waste Management Inc	3.6
Microsoft Corporation	3.5
ICICI Bank Limited	3.5
Cencora Inc	3.5

## Income Distribution History Distribution Policy: The fund will distribute income subject to the availability of income incidentally: MYR





A copy of the Information Memorandum and Product Highlights Sheet ("PHS") can be obtained at AHAM Asset Management's ("AHAM Capital") sales offices or at www.aham.com.my. Investors are advised to read and understand the contents of Information Memorandum and the corresponding PHS before investing. There are fees and charges involved when investing in the Fund. Investors are advised to consider and compare the fees and charges as well of the risks carefully before investing, Investors should make their own assessment of the risks involved in investing and should seek professional advice, where necessary. The price of units and distribution payable, if any, may go down as well as up and past performance of the fund should not be taken as indicative of its future performance. The Securities Commission Malaysia has not reviewed this marketing/promotional material and takes no responsibility for the contents of this marketing/promotional material and expressly disclaims all liability, however arising from this marketing/promotional material.

The data provided above is that of the Fund and is a percentage of NAV as at May 30 2025. All figures are subject to frequent changes on a daily basis and the percentages might not add up to 100% due to rounding. To invest in a Class other than MYR Class and/or MYR-Hedged Class, investors are required to have a foreign currency account with any Financial Institution as all transactions relating to the particular foreign currency will ONLY be made via telegraphic transfer.

The Mominostar Rating is an assessment of a Fund's past performance-based on both return and risk-which shows how similar investments compare with their competitors. A high rating alone is insufficient basis for an investment decision Where a distribution is declared, investors are advised that following the issue of additional Units/distribution, the NAV per Unit will be reduced from cum-distribution NAV to ex-distribution NAV.

Based on the Fund's portfolio returns as at April 30 2025, the Volatility Factor (VF) for this Fund is 10.7 for MYR Class (Moderate) (source: Lipper). Very Low includes Funds with VF that are not more than 4.73. Low includes Funds with VF that are above 4.73 but not more than 9.185. Moderate includes Funds with VF that are above 4.73 but not more than 16.345. Very High includes Funds with VF that are above 11.98 but not more than 16.345. Wery High includes Funds with VF that are above 11.98 but not more than 16.345. Wery High includes Funds with VF that are above 11.98 but not more than 16.345. Wery High includes Funds with VF that are above 11.98 but not more than 16.345. Wery High includes Funds with VF that are above 11.98 but not more than 16.345. Wery High includes Funds with VF that are above 11.98 but not more than 19.185. Were that are above 11.98 but not more than 19.185. Were that are above 11.98 but not more than 19.185. Were that are above 11.98 but not more than 19.185. Were that are above 11.98 but not more than 19.185. Were that are above 11.98 but not more than 19.185. Were that are above 11.98 but not more than 19.185. Were that are above 11.98 but not more than 19.185. Were that are above 11.98 but not more than 19.185. Were that are above 11.98 but not more than 19.185. Were that are above 11.98 but not more than 19.185. Were that are above 11.98 but not more than 19.185. Were that are above 11.98 but not more than 19.185. Were that are above 11.98 but not more than 19.185. Were that are above 11.98 but not more than 19.185. Were that are above 11.98 but not more than 19.185. Were that are above 11.98 but not more than 19.185. Were that are above 19.185 but not more than 19.185. Were that are above 19.185 but not more than 19.185. Were that are above 19.185 but not more than 19.185. Were that are above 19.185 but not more than 19.185. Were that are above 19.185 but not more than 19.185 but not