





AHAM Select Asia Pacific (ex Japan) REITs Fund

A fund that aims to provide income and growth through investments in Real Estate Investment Trusts (REITs) within the Asia Pacific (ex Japan) region.

Fund Category Fund of Funds Fund Type

Income & Growth Benchmark FTSE EPRA Nareit Asia ex Japan **REITs Index**

Base Currency MYR

Launch Date / IOP April 25, 2007 / MYR0.50(MYR) Financial Year End April 30

Subscription Cash

Initial Sales Charge Max 5.50% of the NAV per Unit

Annual Management Fee Max 1.80% per annum Repurchase Charge

N/Å

Performance Fee N/A

Minimum Investment / Minimum Subsequent Investment MYR1,000 / MYR100(MYR)

As at May 30, 2025* Fund Size / NAV Per Unit MYR27.7million / MYR0.3770(MYR)



April, 2007 to May, 2025 NAV-NAV prices and assuming reinvestment of distributions into the Fund, gross investment based in MYR. The value of Units may go down as we as up. Past performance is not indicative of future performance. As at 16-Mar-20 the Renchmark was replaced by FTSE FERA Nareit Asia ex. Japan

Top Holdings as at May 30 2025*	
1 0 ,	%

Frasers Centrepoint Trust

Sunway REIT

Keppel DC REIT Link REIT Parkway Life REIT Axis Real Estate Invt Trust

CapitaLand Ascendas REIT

Vanguard US Treasury 0-1 Year

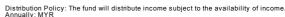
CapitaLand Integrated Comm Trt

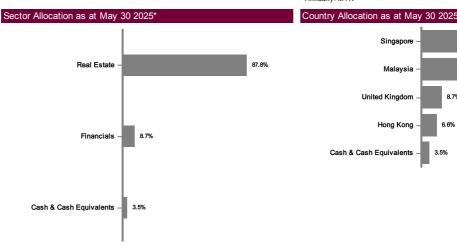
Frasers Logistics & Comm Trust

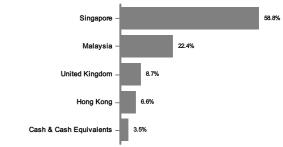
Performance Table as at May 30 2025*						
				Since		
Total Return (%)	1 Month	1 Year	3 Year	Inception		
Fund (MYR)	-0.3	2.0	-13.9	20.4		
Benchmark (MYR)	-0.1	1.5	-9.8	23.3		
				Since		
				01100		
Annualised Return (%)	1 Year	3 Year	5 Year	Inception		
Annualised Return (%) Fund (MYR)	1 Year 2.0	3 Year -4.8	5 Year -1.1	Inception		
				Inception 1.0		
Fund (MYR)	2.0	-4.8	-1.1	Inception 1.0		
Fund (MYR)	2.0	-4.8	-1.1	Inception 1.0 1.2		
Fund (MYR) Benchmark (MYR)	2.0 1.5	-4.8 -3.4	-1.1 2.8			

Source: MorningStar

	Income Distribution	n History	
<u>%</u>		Net Distribution	Yield
10.8		(Sen)	(%)
10.5	2013	4.50	10.9
8.7	2014	2.00	4.7
8.5	2015	0.50	1.0
7.9	2016	2.15	4.4
7.0	2017	2.50	5.1
6.8	2020	2.00	4.5
6.6	2021	2.00	4.4
6.5	2022	0.76	1.8
5.4	2023	0.25	0.6
	2024	1.46	4.0







The data provided above is that of the Fund and is a percentage of NAV as at May 30 2025. All figures are subject to frequent changes on a daily basis and the percentages might not add up to 100% due to rounding. To invest in a Class other than MYR Class and/or MYR-Hedged Class, investors are required to have a foreign currency account with any Financial Institution as all transactions relating to the particular foreign currency will ONLY be made via telegraphic transfer.

The Mominostar Rating is an assessment of a Fund's past performance-based on both return and risk-which shows how similar investments compare with their competitors. A high rating alone is insufficient basis for an investment decision Where a distribution is declared, investors are advised that following the issue of additional Units/distribution, the NAV per Unit will be reduced from cum-distribution NAV to ex-distribution NAV.

Based on the Fund's portfolio returns as at April 30 2025, the Volatility Factor (VF) for this Fund is 10.1 for MYR Class (Moderate) (source: Lipper). Very Low includes Funds with VF that are not more than 4.73. Low includes Funds with VF that are above 4.73 but not more than 9.185. Moderate includes Funds with VF that are above 9.185 but not more than 11.98. High includes Funds with VF that are above 11.98 but not more than 16.345. Very High includes Funds with VF that are above 4.6345. The VF means three is a possibility for the Fund in generating an upside return or downside return around this VF. The Volatility Class (VC) is assigned by Lipper based on VF for qualified funds. The Fund's portfolio may have changed since this date and there is no guaranteed that the Fund will continue to have the same VF or VC in the future. Presently, only funds launched in the market for at least 36 months will display the VF and its VC.

A copy of the Prospectus and Product Highlights Sheet ("PHS") can be obtained at AHAM Asset Management's ("AHAM Capital") sales offices or at www.aham.com.my. Investors are advised to read and understand the contents of Prospectus and the corresponding PHS before investing. There are fees and charges involved when investing in the Fund. Investors are advised to consider and compare the fees and charges as well of the risks carefully before investing. Investors should make their own assessment of the risks involved in investing and should seek professional advice, where necessary. The price of units and distribution payable, if any, may go down as well as up and past performance of the fund should not be taken as indicative of its future performance. The Securities Commission Malaysia has not reviewed this marketing/promotional material and takes no responsibility for the contents of this marketing/promotional material and takes no responsibility for the contents of this marketing/promotional material and takes no responsibility for the contents of this marketing/promotional material and takes no responsibility for the contents of this marketing/promotional material and takes no responsibility for the contents of this marketing/promotional material and takes no responsibility for the contents of this marketing/promotional material and takes no responsibility for the contents of this marketing/promotional material and takes no responsibility for the contents of this marketing/promotional material and takes no responsibility for the contents of this marketing/promotional material and taken no sponsibility for the contents of this marketing/promotional material and takes no responsibility for the contents of this marketing/promotional material and takes no responsibility for the contents of this marketing/promotional material and takes no responsibility for the contents of the marketing/promotional material and taken no sponsibility for the contents of this marketing/promotional material and taken noresponsibility expressly disclaims all liability, however arising from this marketing/promotional material