





8.0 Apr 30 25

3.1

USD Class

MYR Class



1 Year 3 Year 5 Year Inception

1.3

7.2

0.0

-7.9

2.0



## AHAM Aiiman Global Income Plus Fund

(formerly known as AHAM Aiiman Global Sukuk Fund)

A fund that aims at providing a regular income stream through a portfolio of global Shariah-compliant Sukuk opportunities.

**Fund Category** Fixed Income

**Fund Type** Income

Benchmark

Dow Jones Sukuk Index

Base Currency USD

Launch Date / IOP December 14, 2015 / USD0.50(USD) December 14, 2015 / MYR0.50(MR) December 14, 2017 / MYR0.50(MYR-Hedged)

Financial Year End May 31

Subscription

Cash

Initial Sales Charge Max 2.00% of the NAV per Unit

Annual Management Fee Max 1.20% per annum

Minimum Investment Minimum Subsequent Investment USD5,000 / USD1,000(USD) MYR1,000 / MYR500(MYR-Hedged)

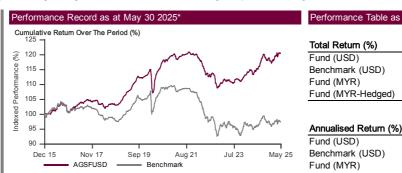
MYR1,000 / MYR500(MYR) As at May 30, 2025\* Fund Size / NAV Per Unit

USD6.4million / USD0.4994(USD) MYR9.9million / MYR0.4983(MYR) MYR10.1million / MYR0.5254(MYR-Hedged)

Fixed Income Yield

**Fixed Income Duration** 

4.8 years



December, 2015 to May, 2025 NAV-NAV prices and assuming reinvestment of distributions into the Fund, gross investment based in USD. The value of Units may go down as well as up, Past performance is not indicative of future performance. Source: MomingStar

Performance Table as at May 30 2025*				
Total Return (%)	1 Month	1 Year	3 Year	Since Inception
Fund (USD)	0.0	5.4	6.0	20.5
Benchmark (USD)	-0.4	2.2	-1.5	-2.4
Fund (MYR)	-1.4	-4.7	3.3	18.5
Fund (MYR-Hedged)	-0.2	2.9	-0.4	12.6

Benchmark (USD)	2.2	-0.5	-1.5	-0.3
Fund (MYR)	-4.7	1.1	0.9	1.8
Fund (MYR-Hedged)	2.9	-0.1	0.4	1.6
Calendar Year Return (%)	Year To Date	2024	2023	2022
Fund (USD)	2.2	4.3	2.5	-8.2
Benchmark (USD)	1.1	-0.7	1.7	-10.8

5.4

-2.7

1.5

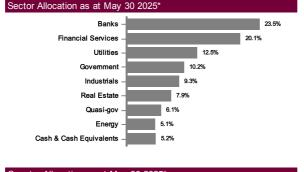
Fund (MYR-Hedged) Source: MorningStar

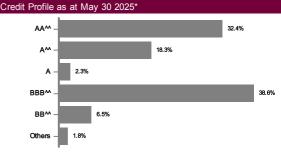
Fund (MYR)

Top Holdings as at May 30 2025"				
Sukuk				
<u>Issuer</u>	Coupon	Maturity Date	%	
Aldar Investment Properties	5.50%	16.05.34	5.5	
Al Rajhi Bank	6.38%	16.05.49	4.6	
DP World Cresent Ltd	5.50%	13.09.33	4.5	
QIB Sukuk Ltd	5.58%	22.11.28	3.7	
EIB Sukuk Company Ltd.	5.43%	28.05.29	3.7	
RAK Capital	5.00%	12.03.35	3.6	
Indonesia Govt Sukuk	5.20%	07.02.34	3.6	
Maf Sukuk Ltd	5.00%	01.06.33	3.6	
KIB Sukuk Ltd	2.38%	30.11.30	3.5	
Boubyan Sukuk Ltd	3.39%	29.03.27	3.5	

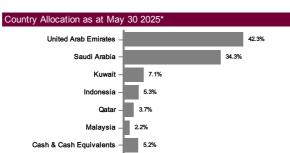
ı	income distribution history				
				Net Distribution / Yield	
2		USD	MYR	MYR-Hedged	
5		Class	Class	Class	
3		cents/(%)	sen/(%)	sen/(%)	
5	2016	0.25 / 0.5	-	-	
,	2019	2.00 / 3.7	1.00 / 1.9	-	
,	2020	1.00 / 1.9	1.00 / 1.8	0.25 / 0.5	
3	2021	1.50 / 2.7	1.50 / 2.7	1.00 / 1.7	
3	2022	1.50 / 3.0	1.50 / 2.9	0.09 / 0.2	
3	2023	0.91 / 1.9	1.50 / 2.9	1.44 / 2.8	
5	2024	2.10 / 4.3	2.30 / 4.3	0.44 / 0.8	
5	2025	0.50 / 1.0	0.50 / 1.0	0.50 / 1.0	

Distribution Policy: The fund will distribute income subject to the availability of income Quarterly: USD, MYR-Hedged, MYR





The Credit Profile above are a percentage of the Fund's fixed income portion only ^Source of foreign bonds rating: Bloomberg



The data provided above is that of the Fund and is a percentage of NAV as at May 30 2025. All figures are subject to frequent changes on a daily basis and the percentages might not add up to 100% due to rounding.

A copy of the Prospectus and Product Highlights Sheet ("PHS") can be obtained at AHAM Asset Management's ("AHAM Capital") sales offices or at www.aham.com.my. Investors are advised to read and understand the contents of Prosper and the corresponding PHS before investing. There are fees and charges as well of the risks carefully before investing. Investors are advised to consider and compare the fees and charges as well of the risks carefully before investing. Investors should make their own assessment of the risks involved in investing and should seek professional advice, where necessary. The price of units and distribution payable, if any, may go down as well as up and past performance of the fund should not be taken as indicative of its future performance. The Securities Commission Malaysia has not reviewed this marketing/promotional material and takes no responsibility for the contents of this marketing/promotional material and expressly disclaims all liability, however arising from this marketing/promotional material

To invest in a Class other than MYR Class and/or MYR-Hedged Class, investors are required to have a foreign currency account with any Financial Institution as all transactions relating to the particular foreign currency will ONLY be made via telegraphic transfer.

The Mominostar Rating is an assessment of a Fund's past performance-based on both return and risk-which shows how similar investments compare with their competitors. A high rating alone is insufficient basis for an investment decision Where a distribution is declared, investors are advised that following the issue of additional Units/distribution, the NAV per Unit will be reduced from cum-distribution NAV to ex-distribution NAV.

Based on the Fund's portfolio returns as at April 30 2025, the Voltalitity Factor (VF) for this Fund is 8.0 for USD Class (Low), 8.0 for MYR Class (Low), and 3.1 for MYR Hedged Class (Very Low) (source: Lipper). Very Low includes Funds with VF that are not more than 4.73. Low includes Funds with VF that are above 4.73 but not more than 9.185. Moderate includes Funds with VF that are above 9.185 but not more than 11.98. High includes Funds with VF that are above 11.98 but not more than 16.345. Very High includes Funds with VF that are above 16.345. The VF means there is a possibility for the Fund in generating an upside return or downside return around this VF. The Volatility Class (VC) is assigned by Lipper based on quintile ranks of VF for qualified funds. The Fund's portfolio may have changed since this date and there is no guaranteed that the Fund will continue to have the same VF or VC in the future. Presently, only funds launched in the market for at least 36 months will display the VF and its VC.