



18.0 Apr 30 2

USD

Class

Annualised Return (%)

18.5

MYR Hedged

Class

19.

SGD Hedged

Class

22. AUD Hedged

Class

Since

1 Year 3 Year 5 Year Inception



AHAM Aiiman Global Multi Thematic Fund

A fund that aims to provide investors with capital appreciation through investments in Shariah-compliant equities over medium to long term period.

Fund Category Equity (Shariah compliant)

Fund Type

Benchmark

Growth

Dow Jones Islamic Market World Index

Base Currency USD

Launch Date / IOP
August 12, 2021 / USD0.50(uS0)
August 12, 2021 / MYR0.50(MR:Hedged)
June 13, 2024 / MYR0.50(MR)
August 12, 2021 / SGD0.50(SGD-Hedged) August 12, 2021 / AUD0.50(AUD-Hedged)

Financial Year End July 31

Subscription

Cash

Initial Sales Charge Max 5.50% of the NAV per Unit

Annual Management Fee Max 1.80% per annum

Repurchase Charge

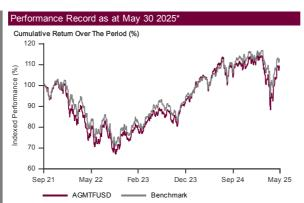
Performance Fee N/A

Minimum Investment / Minimum Subsequent Investment

USD100 / USD100(USD) MYR100 / MYR100(MYR) MYR100 / MYR100_(MYR-Hedged) SGD100 / SGD100(SGD-Hedged) AUD100 / AUD100(AUD-Hedged)

As at May 30, 2025* Fund Size / NAV Per Unit

USD3.7million / USD0.5419(USD MYR157.0million / MYR0.5068(MYR-Hedged) MYR0.5million / MYR0.4453(MYR) SGD3.6million / SGD0.5103(SGD-Hedd AUD3.7million / AUD0.4994(AUD-Hedged)



August, 2021 to May, 2025 NAV-NAV prices and assuming reinvestment of distributions into the Fund, gross investment based in USD. The value of Units may go down as well as up. Past performance is not indicative of future performance. Source: MomingStar

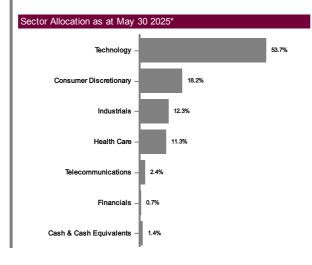
Performance Table as at May 30 2025*						
Total Return (%)	1 Month	1 Year	3 Year	Since Inception		
Fund (USD)	8.0	2.7	36.8	8.4		
Benchmark (USD)	6.2	7.8	35.1	12.4		
Fund (MYR)	6.5	-	-	-10.9		
Fund (MYR-Hedged)	7.7	0.2	27.1	1.4		
Fund (SGD-Hedged)	7.7	0.5	28.7	2.1		
Fund (AUD-Hedged)	7.8	0.7	26.7	-0.1		

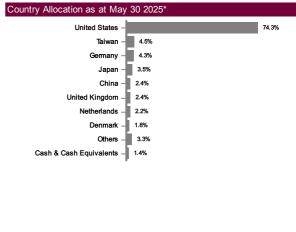
Fund (USD)	2.7	11.0	-	2.2
Benchmark (USD)	7.8	10.5	-	3.2
Fund (MYR)	-	-	-	-
Fund (MYR-Hedged)	0.2	8.3	-	0.4
Fund (SGD-Hedged)	0.5	8.8	-	0.6
Fund (AUD-Hedged)	0.7	8.2	-	0.0
Calendar Year Return (%)	Year To Date	2024	2023	2022
Fund (USD)	-1.2	16.3	27.8	-26.3
Benchmark (USD)	0.2	16.8	25.6	-25.1
C I (MAX/D)				
Fund (MYR)	-6.0	-	-	-
Fund (MYR-Hedged)	-6.0 -2.2	13.5	- 24.1	-26.8
'		13.5 13.9	24.1 25.3	-26.8 -27.2

Source: MorningStar

Top Holdings as at May 30 2025*		Income Distribution History
Equities	<u>%</u>	Distribution Policy: The fund will dis
Microsoft Corporation	8.9	Incidentally: MYR, USD, SGD-Hedg
Amazon.com Inc	5.1	
Broadcom Inc	5.1	
NVIDIA Corp	4.7	
Alphabet Inc	4.6	
Taiwan Semiconductor Manufactu	4.0	
Visa Inc	3.4	
Meta Platforms Inc	3.3	
Apple Inc.	2.8	
SAP SF	27	

Distribution Policy: The fund will distribute income subject to the availability of income Incidentally: MYR, USD, SGD-Hedged, AUD-Hedged, MYR-Hedged





A copy of the Prospectus and Product Highlights Sheet ("PHS") can be obtained at AHAM Asset Management's ("AHAM Capital") sales offices or at www.aham.com.my. Investors are advised to read and understand the contents of Prospect and the corresponding PHS before investing. There are fees and charges involved when investing in the Fund. Investors are advised to consider and compare the fees and charges as well of the risks involved in investing and should seek professional advice, where necessary. The price of units and distribution payable, if any, may go down as well as the risk involved in investing and should seek professional advice, where necessary. The price of units and distribution payable, if any, may go down as well as the risk involved in investing and should not be taken as indicative of its future performance. The Securities Commission Malaysia has not reviewed this marketing/promotional material and takes no responsibility for the contents of this marketing/promotional material and expressly disclaims all liability, however arising from this marketing/promotional material

The data provided above is that of the Fund and is a percentage of NAV as at May 30 2025. All figures are subject to frequent changes on a daily basis and the percentages might not add up to 100% due to rounding.

To invest in a Class other than MYR Class and/or MYR-Hedged Class, investors are required to have a foreign currency account with any Financial Institution as all transactions relating to the particular foreign currency will ONLY be made via telegraphic transfer.

The Mominostar Rating is an assessment of a Fund's past performance-based on both return and risk-which shows how similar investments compare with their competitors. A high rating alone is insufficient basis for an investment decision Where a distribution is declared, investors are advised that following the issue of additional Units/distribution, the NAV per Unit will be reduced from cum-distribution NAV to ex-distribution NAV.

Based on the Fund's portfolio returns as at April 30 2025, the Volatility Factor (VF) for this Fund is 18.0 for USD Class (Very High), 18.5 for MYR Hedged Class (Very High), 19.1 for SGD Hedged Class (Very High), and 22.1 for AUD Hedged Class (Very High) (source: Lipper). Very Low includes Funds with VF that are above 1.198 but not more than 4.73. Low includes Funds with VF that are above 4.73 but not more than 9.185. Moderate includes Funds with VF that are above 9.185 but not more than 11.98. High includes Funds with VF that are above 11.98 but not more than 16.345. The VF means there is a possibility for the Fund in generating an upside return or downside return around this VF. The Volatility Class (VC) is assigned by Lipper based on quintile ranks of VF for qualified funds. The Fund's portfolio may have changed since this date and there is no guaranteed that the Fund will continue to have the same VF or VC in the future. Presently, only funds launched in the market for at least 36 months will display the VF and its VC.