





AHAM ASEAN Flexi Fund

A mixed asset fund that seeks to provide capital appreciation and regular income over the medium to long term period via investments in the ASEAN region.

Fund Category Mixed Assets

Fund Type

Income & Growth

Benchmark

50% RAM Quantshop MGS All Index + 50% FTSE/ASEAN 40 Index

Base Currency MYR

Launch Date / IOP September 08, 2014 / MYR0.50_(M/R)

Financial Year End November 30

Subscription

Cash / EPF

Initial Sales Charge Max 5.50% of the NAV per Unit

EPF Sales Charge Max 3.00% of the NAV per Unit

Annual Management Fee Max 1.80% per annum

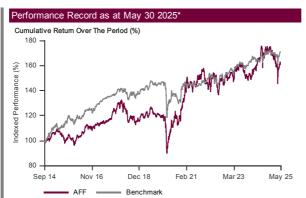
Repurchase Charge

N/A
Performance Fee

N/A

Minimum Investment / Minimum Subsequent Investment MYR1,000 / MYR100_(M/R)

As at May 30, 2025* Fund Size / NAV Per Unit MYR28.3million / MYR0.5316(MYR)



September, 2014 to May, 2025 NAV-NAV prices and assuming reinvestment of distributions into the Fund, gross investment based in MYR. The value of Units may go down as well as up. Past performance is not indicative of future performance. As at 08-Sept-15 the Benchmark was replaced by 50% FTSE/ASEAN 40 Index + 50% RAM Quantshop MGS All Index. Source: MomingStar

Performance Table as at May 30 2025*					
Total Return (%)	1 Month	1 Year	3 Year	Since Inception	
Fund (MYR)	1.0	-2.0	5.3	60.0	
Benchmark (MYR)	1.4	4.3	13.0	70.3	
				Since	

1 Year 3 Year 5 Year

7 tillidaliood i totalii (70)	i icai	o icai	o icai	mecption
Fund (MYR)	-2.0	1.8	7.7	4.5
Benchmark (MYR)	4.3	4.2	5.0	5.1
Calendar Year Return (%)	Year To Date	2024	2023	2022
Calendar Year Return (%) Fund (MYR)	Year To Date -6.2	2024 11.2	2023	2022

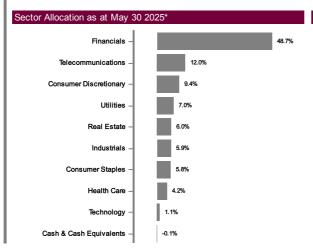
Source: MorningStar

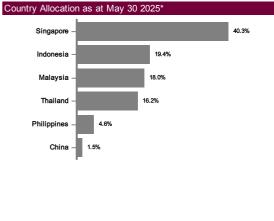
Annualised Return (%)

Top Holdings as at May 30 2025*	
Equities	<u>%</u>
Bank Central Asia Tbk PT	9.8
DBS Group Holdings Ltd	8.5
Oversea-Chinese Banking Corp	8.2
United Overseas Bank Ltd	8.2
Singapore Telecom Ltd	5.3
Capital A Berhad	4.0
ITMAX SYSTEM Bhd	3.7
Public Bank Bhd	3.5
Indosat Tbk PT	3.4
Advanced Info Service PCL	3.3

1110	Sinc Biothibation (notor)	
<u>′</u>	Net Distribution	
3	(Sen)	(%)
201	6 2.00	3.7
2 201	8 2.00	3.7
202	0 5.00	9.4
3 202	1 4.00	6.4
202	2 5.00	9.1
7 202	3.00	5.7
202	4 2.45	4.3
1 —		

Distribution Policy: The fund will distribute income subject to the availability of income. Annually: MYR





Based on the Fund's portfolio returns as at April 30 2025, the Volatility Factor (VF) for this Fund is 8.8 for MYR Class (Low) (source: Lipper). Very Low includes Funds with VF that are not more than 4.73. Low includes Funds with VF that are above 4.73 but not more than 19.85. Moderate includes Funds with VF that are above 9.185 but not more than 11.98. High includes Funds with VF that are above 11.98 but not more than 16.345. Very High includes Funds with VF that are above 16.345. The VF means there is a possibility for the Fund in generating an upside return or downside return around this VF. The Volatility Class (VC) is assigned by Lipper based on quintile ranks of VF for qualified funds. The Fund's portfolio may have changed since this date and there is no guaranteed that the Fund will continue to have the same VF or VC in the future. Presently, only funds launched in the market for at least 36 months will display the VF and its VC.

A copy of the Prospectus and Product Highlights Sheet ("PHS") can be obtained at AHAM Asset Management's ("AHAM Capital") sales offices or at www.aham.com.my. Investors are advised to read and understand the contents of Prospectus and the corresponding PHS before investing. There are fees and charges involved when investing in the Fund. Investors are advised to consider and compare the fees and charges as well of the risks carefully before investing. Investors should make their own assessment of the risks involved in investing and should seek professional advice, where necessary. The price of units and distribution payable, if any, may go down as well as up and past performance of the fund should not be taken as indicative of its future performance. The Securities Commission Malaysia has not reviewed this marketing/promotional material and takes no responsibility for the contents of this marketing/promotional material and expressly disclaims all liability, however arising from this marketing/promotional material.

^{*} The data provided above is that of the Fund and is a percentage of NAV as at May 30 2025. All figures are subject to frequent changes on a daily basis and the percentages might not add up to 100% due to rounding.

To invest in a Class other than MYR Class and/or MYR-Hedged Class, investors are required to have a foreign currency account with any Financial Institution as all transactions relating to the particular foreign currency will ONLY be made via telegraphic transfer.

Where a distribution is declared, investors are advised that following the issue of additional Units/distribution, the NAV per Unit will be reduced from cum-distribution NAV to ex-distribution NAV.