





Since



AHAM Aiiman Quantum Fund

The Fund aims to provide investors with stable returns by enabling investors to participate in the growth prospect of the Malaysian market, which is in compliance with Shariah principles.

Fund Category Islamic Equity

Fund Type Capital Growth

Benchmark

FTSE Bursa Malaysia EMAS Shariah Index

Base Currency MYR

Launch Date / IOP

August 01, 2007 / MYR0.50(MYR)

Financial Year End March 31

Subscription Cash / EPF

Initial Sales Charge Max 5.50% of the NAV per Unit

EPF Sales Charge Max 3.00% of the NAV per Unit

Annual Management Fee

Max 1.50% per annum

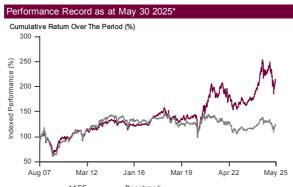
Repurchase Charge N/A

Performance Fee

N/A

Minimum Investment / Minimum Subsequent Investment MYR200 / MYR100(MYR

As at May 30, 2025* Fund Size / NAV Per Unit MYR59.8million / MYR0.5857(MYR)



August, 2007 to May, 2025 NAV-NAV prices and assuming reinvestment of distributions into the Fund, gross investment based in MYR. The value of Units may go down as well as up. Past performance is not indicative of future performance. Source: MomingStar

	Performance Table as at Ma	ay 30 2025*
	Total Return (%)	1 M
	Fund (MYR)	
A.A	Benchmark (MYR)	
/"\		
Man North	Annualised Return (%)	1
AA -	Fund (MYR)	
my my	Benchmark (MYR)	
	Calendar Year Return (%)	Year To I
	Fund (MYR)	-
r 22 May 25	Benchmark (MYR)	_

Total Return (%)	1 Month	1 Year	3 Year	Inception
Fund (MYR)	2.5	-7.3	21.5	108.1
Benchmark (MYR)	-0.2	-9.2	-2.2	19.6
				0.
				Since
Annualised Return (%)	1 Year	3 Year	5 Year	Inception
			0.0	4.0
Fund (MYR)	-7.3	6.7	9.6	4.2

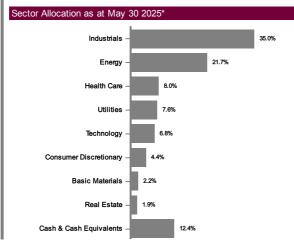
V T- D-4-	0004	0000	2022
rear to Date	2024	2023	2022
-14.1	35.3	8.8	-15.3
-10.6	14.6	0.5	-10.8
	-14.1	00.0	-14.1 35.3 8.8

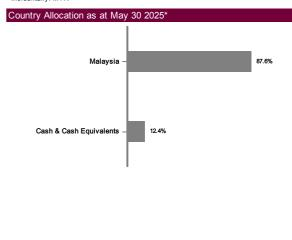
Source: MorningStar

Top Holdings as at May 30 2025	
Equities	<u>%</u>
Pekat Group Berhad	7.9
Tenaga Nasional Bhd	7.6
KPJ Healthcare Berhad	5.9
KJTS Group Berhad	5.8
Lianson Fleet Group Bhd	4.2
BM GreenTech Berhad	4.2
ITMAX SYSTEM Bhd	4.1
Kerjaya Prospek Group Bhd	3.8
SKP Resources Bhd	3.5
Gamuda Bhd	3.3

meene Distribution Prictory			
<u>6</u>		Net Distribution	Yield
9		(Sen)	(%)
6	2015	1.20	2.7
9	2017	0.50	1.0
8	2018	1.00	2.1
2	2019	2.00	4.3
2	2021	2.00	3.5
1	2022	2.00	4.2
8	2023	1.27	2.6
5	2024	3.25	4.6
3			

Distribution Policy: The fund will distribute income subject to the availability of income Incidentally: MYR





Based on the Fund's portfolio returns as at April 30 2025, the Volatility Factor (VF) for this Fund is 13.8 for MYR Class (High) (source: Lipper). Very Low includes Funds with VF that are not more than 4.73. Low includes Funds with VF that are above 4.73 but not more than 19.185. Moderate includes Funds with VF that are above 9.185 but not more than 11.98. High includes Funds with VF that are above 11.98 but not more than 16.345. Very High includes Funds with VF that are above 11.98 but not more than 16.345. The VF means there is a possibility for the Fund in generating an upside return or downside return around this VF. The Volatility Class (VC) is assigned by Lipper based on quintile ranks of VF for qualified funds. The Fund's portfolio may have changed since this date and there is no guaranteed that the Fund will continue to have the same VF or VC in the future. Presently, only funds launched in the market for at least 36 months will display the VF and its VC.

A copy of the Prospectus and Product Highlights Sheet ("PHS") can be obtained at AHAM Asset Management's ("AHAM Capital") sales offices or at www.aham.com.my. Investors are advised to read and understand the contents of Prospectus and the corresponding PHS before investing. There are fees and charges involved when investing in the Fund. Investors are advised to consider and compare the fees and charges as well of the risks carefully before investing. Investors should make their own assessment of the risks involved in investing and should seek professional advice, where necessary. The price of units and distribution payable, if any, may go down as well as up and past performance of the fund should not be taken as indicative of its future performance. The Securities Commission Malaysia has not reviewed this marketing/promotional material and takes no responsibility for the contents of this marketing/promotional material and takes no responsibility for the contents of this marketing/promotional material and takes no responsibility for the contents of this marketing/promotional material and takes no responsibility for the contents of this marketing/promotional material and takes no responsibility for the contents of this marketing/promotional material and takes no responsibility for the contents of this marketing/promotional material and takes no responsibility for the contents of this marketing/promotional material and takes no responsibility for the contents of this marketing/promotional material and takes no responsibility for the contents of this marketing/promotional material and takes no responsibility for the contents of the fundance. expressly disclaims all liability, however arising from this marketing/promotional material

The data provided above is that of the Fund and is a percentage of NAV as at May 30 2025. All figures are subject to frequent changes on a daily basis and the percentages might not add up to 100% due to rounding. To invest in a Class other than MYR Class and/or MYR-Hedged Class, investors are required to have a foreign currency account with any Financial Institution as all transactions relating to the particular foreign currency will ONLY be made via telegraphic transfer.

The Mominostar Rating is an assessment of a Fund's past performance-based on both return and risk-which shows how similar investments compare with their competitors. A high rating alone is insufficient basis for an investment decision Where a distribution is declared, investors are advised that following the issue of additional Units/distribution, the NAV per Unit will be reduced from cum-distribution NAV to ex-distribution NAV.