



Since



AHAM Income Fund 6

The Fund aims to provide investors with steady income stream by investing in fixed income instruments.

Fund Category Fixed Income (Wholesale)

Fund Type

Income

Benchmark TR BPAM Corporate 3 to 7 years All Bond Index

Base Currency MYR

Launch Date / IOP January 04, 2022 / MYR1.00(MYR)

Financial Year End December 31

Subscription

Cash

Initial Sales Charge

Annual Management Fee Max 1.00% per annum

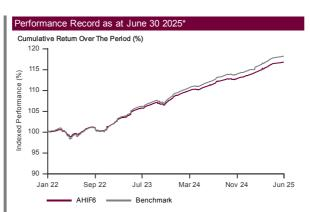
Minimum Investment Minimum Subsequent Investment MYR10,000,000 / MYR5,000,000(MYR)

As at June 30, 2025* Fund Size / NAV Per Unit MYR727.5million / MYR1.0475(MYR)

Fixed Income Yield 3 7%

Fixed Income Duration

4.5 years



January, 2022 to June, 2025 NAV-NAV prices and assuming reinvestment of distributions into the Fund, gross investment based in MYR. The value of Units may go down as well as up. Past performance is not indicative of future performance. Source: MomingStar

Performance Table as at June 30 2025*						
Total Return (%)	1 Month	1 Year	3 Year	Since Inception		
Fund (MYR)	0.3	5.0	17.2	16.7		
Benchmark (MYR)	0.3	5.4	18.9	18.1		

Annualised Return (%)	1 Year	3 Year	5 Year	Inception
Fund (MYR)	5.0	5.4	-	4.6
Benchmark (MYR)	5.4	5.9	-	4.9
Calendar Year Return (%)	Year To Date	2024	2023	2022
Fund (MYR)	3.0	4.2	6.6	_
Benchmark (MYR)	3.3	4.6	7.1	-

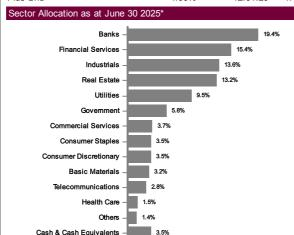
Source: MorningStar

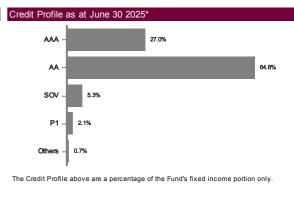
Income Distribution History

Top Holdings as at June 30 2025*						
Bonds						
<u>Issuer</u>	Coupon	Maturity Date	<u>%</u>			
Public Bank Berhad	4.00%	25.07.34	3.5			
Amanat Lebuhraya Rakyat Berhad	5.09%	11.10.30	2.2			
Eco World Capital Bhd	4.90%	10.08.28	2.1			
Bank Islam Malaysia Bhd	4.13%	15.07.31	2.1			
MGS	4.89%	08.06.38	1.5			
GII	4.47%	15.09.39	1.5			
Southern Power Generation SB	5.25%	30.04.31	1.5			
Point Zone Malaysia Sdn Bhd	4.86%	11.03.33	1.5			
YTL Power International Bhd	4.88%	22.03.30	1.4			
Plus Bhd	4.96%	12.01.29	1.4			

(Sen) 2022 2.03 2023 3.32 2024 3.91	
2023 3.32	(%)
	2.1
2024 3 01	3.3
2024 5.91	3.9
2025 1.82	1.8

Distribution Policy: The fund will distribute income subject to the availability of income. Quarterly: MYR





^{*} The data provided above is that of the Fund and is a percentage of NAV as at June 30 2025. All figures are subject to frequent changes on a daily basis and the percentages might not add up to 100% due to rounding To invest in a Class other than MYR Class and/or MYR-Hedged Class, investors are required to have a foreign currency account with any Financial Institution as all transactions relating to the particular foreign currency will ONLY be made via telegraphic transfer.

Where a distribution is declared, investors are advised that following the issue of additional Units/distribution, the NAV per Unit will be reduced from cum-distribution NAV to ex-distribution NAV

Based on the Fund's portfolio returns as at May 31 2025, the Volatility Factor (VF) for this Fund is 1.3 for MYR Class (Vey Low) (source: Lipper). Very Low includes Funds with VF that are not more than 4.715. Low includes Funds with VF that are above 4.715 but not more than 9.175. Moderate includes Funds with VF that are above 9.175 but not more than 12.015. High includes Funds with VF that are above 16.495. The VF means there is a possibility for the Fund in generating an upside return or downside return or downside return around this VF. The Volatility Class (VC) is assigned by Lipper based on quintile 4.91 and 19.10 and 19.10

A copy of the Information Memorandum and Product Highlights Sheet ("PHS") can be obtained at AHAM Asset Management's ("AHAM Capital") sales offices or at www.aham.com.my. Investors are advised to read and understand the contents of Information Memorandum and the corresponding PHS before investing. There are fees and charges involved when investing in the Fund. Investors are advised to consider and compare the fees and charges as well of the risks carefully before investing. Investors should make their own assessment of the risks involved in investing and should seek professional advice, where necessary. The price of units and distribution payable, if any, may go down as well as up and past performance of the fund should not be taken as indicative of its future performance. The Securities Commission Malaysia has not reviewed this marketing/promotional material and takes no responsibility for the contents of this marketing/promotional material and expressly disclaims all liability, however arising from this marketing/promotional material.