

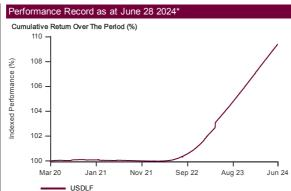




## AHAM World Series – US Dollar Liquidity Fund

A feeder fund aims to provide investors with a regular income stream and high level of liquidity to meet cash flow requirement whilst maintaining capital preservation.


Fund Category Feeder (Wholesale) Fund Type Income Target Fund Manager (%) HSBC Global Asset Management (USA) Indexed Performance Inc Target Fund HSBC US Dollar Liquidity Fund Benchmark N/A Base Currency USD Launch Date / IOP February 18, 2020 / USD1.00(USD) Financial Year End May 31 Subscription Cash Initial Sales Charge N/A Annual Management Fee Max 0.40% per annum Minimum Investment / Minimum Subsequent Investment USD10,000 / USD5,000(USD) As at June 28, 2024\* Fund Size / NAV Per Unit USD116.1million / USD1.0284(USD)



February, 2020 to June, 2024 NAV-NAV prices and assuming reinvestment of distributions into the Fund, gross investment based in USD. The value of Units may go down as well as up. Past performance is not indicative of future performance. Source: MorningStar

## Target Fund Top Holdings as at May 31 2024#

Issuers CREDIT AGRICOLE GROUP MIZUHO FINANCIAL GROUP INC CHINA CONSTRUCTION BANK CORP SUMITOMO MITSUI FINANCIAL GROUP ANZ NEW ZEALAND (INT'L) LTD. Bank of New York Mellon/The SOCIETE GENERALE SA BANK OF AMERICA CORP FIXED INCOME CLEARING CORP BARCLAYS PLC

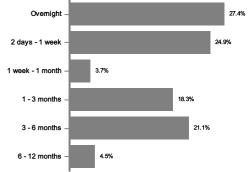


Performance Table as at June 28 2024*					
Total Return (%)	1 Month	1 Year	3 Year	Since Inception	
Fund (USD)	0.4	5.3	9.4	9.4	
Annualised Return (%)	1 Year	3 Year	5 Year	Since Inception	
Fund (USD)	5.3	3.0	-	2.1	
Calendar Year Return (%)	Year To Date	2023	2022	2021	
Fund (USD)	2.6	5.1	1.5	-0.1	
Source: MorningStar					

	Asset Allocation as at June 28 2	2024*	
<u>%</u> 4.9	HSBC US Dollar Liquidity Fund Cash & Cash Equivalents		99.6% 0.4%
4.7 4.0	Income Distribution History		
4.0 3.8 3.1		Net Distribution (Sen)	Yield (%)
3.1	2020	0.15	0.2
3.1	2021	0.03	0.0
3.0	2022	0.29	0.3
2.9	2023	3.48	3.5
2.9	2024	2.37	2.3

Distribution Policy: The fund will distribute income subject to the availability of income Monthly: USD





\* The data provided above is that of the Fund and is a percentage of NAV as at June 28 2024. All figures are subject to frequent changes on a daily basis and the percentages might not add up to 100% due to rounding

# The data provided above is that of the Fund by HSBC Global Asset Management (USA) Inc. and is a percentage of NAV of the Target Fund as at May 31 2024 as the data is provided by Target Fund Manager after AHAM Capital publication cut-off date. Please note that asset exposure for the Target Fund is subject to frequent changes on daily basis and the percentages might not add up to 100% due to rounding. To invest in a Class other than MYR Class and/or MYR-Hedged Class, investors are required to have a foreign currency account with any Financial Institution as all transactions relating to the particular foreign currency will ONLY be made via telegraphic transfer.

The Mominostar Rating is an assessment of a Fund's past performance-based on both return and risk-which shows how similar investments compare with their competitors. A high rating alone is insufficient basis for an investment decision Where a distribution is declared, investors are advised that following the issue of additional Units/distribution, the NAV per Unit will be reduced from cum-distribution NAV to ex-distribution NAV.

Based on the Fund's portfolio returns as at May 31 2024, the Volatility Factor (VF) for this Fund is 7.6 for USD Class (Low) (source: Lipper). Very Low includes Funds with VF that are not more than 3.765. Low includes Funds with VF that are above 3.765 but not more than 8.515. Moderate includes Funds with VF that are above 8.515 but not more than 1.10.1. High includes Funds with VF that are above 11.01 but not more than 14.465. Very High includes Funds with VF that are above 4.465. The VF means there is a possibility for the Fund in generating an upside return or downside return around hits VF. The Volatility Class (VC) is assigned by Lipper based on quintile ranks of VF for qualified funds. The Funds portfolio may have changed since this date and there is no guaranteed that the Fund will continue to have the same VF or VC in the future. Presently, only funds launched in the market for at least 36 months will display the VF and its VC.

A copy of the Information Memorandum and Product Highlights Sheet ("PHS") can be obtained at AHAM Asset Managements ("AHAM Capital") sature to wave ahar com.my. Investors are advised to read and understand the cor of Information Memorandum and the corresponding PHS before investing. There are fees and charges involved when investing in the Fund. Investors are advised to consider and compare the fees and charges as well of the risks careful before investing. Investors should make their own assessment of the risks involved in investing and should seek professional advice, where necessary. The price of units and distribution payable, if any, may go down as well as up and performance of the fund should not be taken as indicative of its future performance. The Securities Commission Malaysia has not reviewed this marketing/promotional material and takes no responsibility for the contents of this marketing/promotional material and expressly disclaims all liability, however arising from this marketing/promotional material. II as up and past