



## AHAM Income Fund 4

The Fund aims to provide investors with a steady income over the long-term investment horizon.

**Fund Category** Fixed Income (Wholesale)

Fund Type

## Income Benchmark

Bloomberg Barclays Global: Malaysia Total Return Index

**Base Currency** 

MYR

Launch Date / IOP

January 08, 2020 / MYR1.00(MYR)

Financial Year End December 31

Subscription

Cash

Initial Sales Charge N/A

## Annual Management Fee Max 0.20% per annum

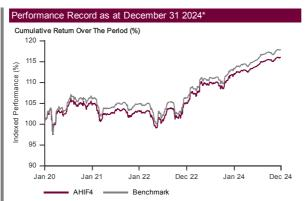
Minimum Investment /

Minimum Subsequent Investment MYR100,000 / MYR100,000(MYR

As at December 31, 2024\* Fund Size / NAV Per Unit MYR940.7million / MYR1.0357(MYR)

Fixed Income Yield

Fixed Income Duration 5.5 years



January, 2020 to December, 2024 NAV-NAV prices and assuming reinvestment of distributions into the Fund, gross investment based in MYR. The value of Units may go down as well as up. Past performance is not indicative of future performance. Source: MomingStar

Performance Table as at December 31 2024*				
Total Return (%)	1 Month	1 Year	3 Year	Since Inception
Fund (MYR)	0.2	3.8	12.5	16.0
Benchmark (MYR)	0.2	4.3	12.4	17.9
				Since

Annualised Return (%)	1 Year	3 Year	5 Year	Inception
Fund (MYR)	3.8	4.0	-	3.1
Benchmark (MYR)	4.3	4.0	-	3.4
Calendar Year Return (%)	Year To Date	2023	2022	2021

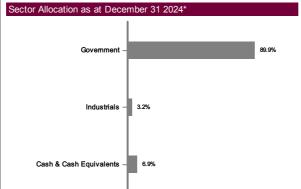
Calendar Year Return (%)	Year To Date	2023	2022	2021
Fund (MYR)	3.8	6.5	1.8	-1.9
Benchmark (MYR)	4.3	6.4	1.3	-1.4

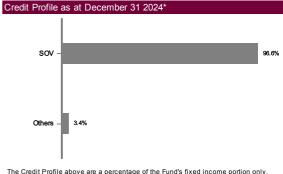
Source: MorningStar

Top Holdings as at December 31	2024*			Ir
Bonds				
<u>Issuer</u>	Coupon	Maturity Date	%	
GII	4.25%	30.09.30	7.6	2
MGS	3.52%	20.04.28	6.1	2
GII	4.12%	30.11.34	6.0	2
MGS	4.64%	07.11.33	5.6	2
MGS	3.50%	31.05.27	5.4	2
GII	4.19%	07.10.32	4.4	_
GII	4.07%	30.09.26	3.8	4
MGS	3.83%	05.07.34	3.7	
MGS	4.50%	15.04.30	3.3	
GII	3.60%	31.07.28	3.2	

	Net Distribution	Yield
	(Sen)	(%)
2020	2.51	2.5
2021	1.46	1.5
2022	1.96	2.0
2023	2.86	2.9
2024	2.76	2.7

Distribution Policy: The fund will distribute income subject to the availability of income Annually: MYR





The Credit Profile above are a percentage of the Fund's fixed income portion only

The data provided above is that of the Fund and is a percentage of NAV as at December 31 2024. All figures are subject to frequent changes on a daily basis and the percentages might not add up to 100% due to rounding. To invest in a Class other than MYR Class and/or MYR-Hedged Class, investors are required to have a foreign currency account with any Financial Institution as all transactions relating to the particular foreign currency will ONLY be made via telegraphic transfer.

Where a distribution is declared, investors are advised that following the issue of additional Units/distribution, the NAV per Unit will be reduced from cum-distribution NAV to ex-distribution NAV.

A copy of the Information Memorandum and Product Highlights Sheet ("PHS") can be obtained at AHAM Asset Management's ("AHAM Capital") sales offices or at www.aham.com.my. Investors are advised to read and understand the contents of Information Memorandum and the corresponding PHS before investing. There are fees and charges involved when investing in the Fund. Investors are advised to consider and compare the fees and charges as well of the risks carefully before investing. Investors should make their own assessment of the risks involved in investing and should seek professional advice, where necessary. The price of units and distribution payable, if any, may go down as well as up and past performance of the fund should not be taken as indicative of its future performance. The Securities Commission Malaysia has not reviewed this marketing/promotional material and takes no responsibility for the contents of this marketing/promotional material and expressly disclaims all liability, however arising from this marketing/promotional material.