



AHAM World Series - SGD Liquidity Fund

An open-ended wholesale feeder fund that aims to provide high liquidity whilst maintaining capital preservation.

Fund Category Feeder (Wholesale)

Fund Type Growth

Target Fund Manager Fullerton Fund Management

Target Fund Fullerton SGD Cash Fund

Benchmark

N/A

Base Currency SGD

Launch Date / IOP

September 12, 2023 / SGD1.00(SGD) September 12, 2023 / MYR1.00(MYR)

Financial Year End February 28

Subscription Cash

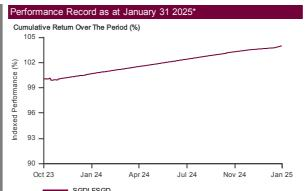
Initial Sales Charge

Annual Management Fee

Max 0.40% per annum Minimum Investment

Minimum Subsequent Investment SGD10,000 / SGD5,000(SGD) MYR30,000 / MYR10,000(MYR)

As at January 31, 2025* Fund Size / NAV Per Unit SGD72.3million / SGD1.0400(SGD) MYR4.2million / MYR0.9751(MYR)



remained rable as at samaly or 2020				
Total Return (%)	1 Month	1 Year	3 Year	Since Inception
Fund (SGD)	0.3	3.3	-	4.0
Fund (MYR)	0.3	-4.0	-	-2.5
Annualised Return (%)	1 Year	3 Year	5 Year	Since Inception
E L (00D)	0.0			2.4

Annualised Return (%)	i teai	3 rear	5 fear	inception
Fund (SGD)	3.3	-	-	3.1
Fund (MYR)	-4.0	-	-	-2.0
•				
Calendar Year Return (%)	Year To Date	2024	2023	2022
Fund (SGD)	0.3	1.0		
r unu (OOD)	0.0	1.0	-	
Fund (MYR)	0.3	1.7	-	-


Source: MorningStar

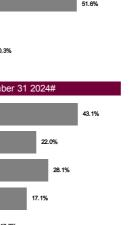
September, 2023 to January, 2025 NAV-NAV prices and assuming reinvestment of distributions into the Fund, gross investment based in SGD. The value of Units may go down as well as up. Past performance is not indicative of future performance. Source: MorningStar

Target Fund Top Holdings as at December 31 2024#

Bonds			
<u>Issuer</u>	<u>Coupon</u>	Maturity Date	%
MASPSP 02/20/2025	0.00%	20.02.25	7.7
MASPSP 03/20/2025	0.00%	20.03.25	7.7
MASPSP 03/13/2025	0.00%	13.03.25	6.3
MASPSP 03/06/2025	0.00%	06.03.25	5.5
MASPSP 01/03/2025	0.00%	03.01.25	4.4
MASPSP 02/03/2025	0.00%	03.02.25	4.0
MASPSP 03/27/2025	0.00%	27.03.25	4.0
MASPSP 01/09/2025	0.00%	09.01.25	4.0
MASPSP 01/03/2025	0.00%	03.01.25	3.7
MASPSP 02/27/2025	0.00%	27.02.25	3.7

Asset Allocation as at January 31 2025°	
Fullerton SGD Cash Fund	99.9%
Cash & Cash Equivalents	0.1%





Income Distribution History

Distribution Policy: The fund will distribute income subject to the availability of income. Incidentally: SGD, MYR

> 4 and <=8 wks

> 8 and <=12 wks

Cash and cash equivalents

> 12 wks

The data provided above is that of the Fund and is a percentage of NAV as at January 31 2025. All figures are subject to frequent changes on a daily basis and the percentages might not add up to 100% due to rounding

[#] The data provided above is that of the Fund by Fullerton Fund Management and is a percentage of NAV of the Target Fund as at December 31 2024 as the data is provided by Target Fund Manager after AHAM Capital publication cut-off date. Please note that asset exposure for the Target Fund is subject to frequent changes on daily basis and the percentages might not add up to 100% due to rounding. To invest in a Class other than MYR Class and/or MYR-Hedged Class, investors are required to have a foreign currency account with any Financial Institution as all transactions relating to the particular foreign currency will ONLY be made via telegraphic transfer.

Where a distribution is declared, investors are advised that following the issue of additional Units/distribution, the NAV per Unit will be reduced from cum-distribution NAV to ex-distribution NAV.

A copy of the Information Memorandum and Product Highlights Sheet ("PHS") can be obtained at AHAM Asset Management's ("AHAM Capital") sales offices or at www.aham.com.my. Investors are advised to read and understand the contents of Information Memorandum and the corresponding PHS before investing. There are fees and charges involved when investing in the Fund. Investors are advised to consider and compare the fees and charges as well of the risks carefully before investing. Investors should make their own assessment of the risks involved in investing and should seek professional advice, where necessary. The price of units and distribution payable, if any, may go down as well as up and past performance of the fund should not be taken as indicative of its future performance. The Securities Commission Malaysia has not reviewed this marketing/promotional material and expressly disclaims all liability, however arising from this marketing/promotional material.